

May 3, 2022



## Forward-Looking Statements

Certain statements in this release contain or are based on "forward-looking" information within the meaning of the Private Securities Litigation Reform Act of 1995. In some cases, you can identify forward-looking statements by words such as "expects," "intends," "plans," "anticipates," "believes," "estimates," "guidance" and similar words or phrases. Forward-looking statements in this release include, among others, estimates of our future growth and financial and operating performance, including future revenues, adjusted EBITDA margins, diluted EPS (including on a non-GAAP basis) and cash flows provided by operating activities, as well as statements about our business contingency plans, government budgets and the ongoing Continuing Resolution, uncertainties in tax due to new tax legislation or other regulatory developments, the impact of COVID-19 and related actions taken to prevent its spread, our contract awards, strategy, planned investments, sustainability goals and our future dividends, share repurchases, capital expenditures, debt repayments, acquisitions, dispositions and cash flow conversion. These statements reflect our belief and assumptions as to future events that may not prove to be accurate.

Actual performance and results may differ materially from those results anticipated by our guidance and other forward-looking statements made in this release depending on a variety of factors, including, but not limited to: the impact of COVID-19 or future epidemics on our business, including the potential for facility closures, re-evaluation of U.S. government spending levels and priorities, delay of new contract awards, supply chain impacts, airline travel levels, our ability to recover costs under contracts, insurance challenges, uncertainty regarding the efficacy of vaccines against variants, booster vaccinations, or the lack of public acceptance of vaccines and low vaccination rates, and laws and regulations with respect to vaccinations; changes to our reputation and relationships with government agencies, developments in the U.S. government defense budget, including budget reductions, implementation of spending limits or changes in budgetary priorities; delays in the U.S. government budget process or approval of raises to the debt ceiling; delays in the U.S. government contract procurement process or the award of contracts or our ability to win contracts; delays or loss of contracts as a result of competitor protests; changes in U.S. government procurement rules, regulations and practices; changes in interest rates and inflation, and other market factors out of our control, including general economic and political conditions; our compliance with various U.S. government and other government procurement rules and regulations; governmental reviews, audits and investigations of Leidos; our reliance on information technology spending by hospitals/healthcare organizations, infrastructure investments by industrial and natural resources organizations and other customer investments related to our business; our ability to attract, train and retain skilled employees, including our management team, and to obtain security clearances for our employees; the mix of our contracts and our ability to accurately estimate costs associated with our firm-fixed-price and other contracts as well as our ability to realize as revenues the full amount of our backlog; cybersecurity, data security or other security threats, systems failures or other disruptions of our business; resolution of legal and other disputes with our customers and others or legal or regulatory compliance issues; our ability to effectively acquire businesses and make investments and any related contingencies or liabilities to which we may become subject; our ability to maintain relationships with prime contractors, subcontractors and joint venture partners; our ability to manage performance and other risks related to customer contracts, including complex engineering projects; our ability to obtain necessary components and materials to perform our contracts, including semiconductors and related equipment. on reasonable terms or at all; the failure of our inspection or detection systems to detect threats; changes in business conditions that could impact business investments and/or recorded goodwill or the value of other long-lived assets; the adequacy of our insurance programs designed to protect us from significant product or other liability claims; our ability to manage risks associated with our international business; our ability to declare future dividends or repurchase our stock based on our earnings, financial condition, capital requirements and other factors, including compliance with applicable laws and contractual agreements; changes in accounting, U.S. or foreign tax, export or other laws, regulations, and policies and their interpretation or application; and our ability to execute our business plan and long-term management initiatives effectively and to overcome these and other known and unknown risks that we face. These are only some of the factors that may affect the forward-looking statements contained in this release. For further information concerning risks and uncertainties associated with our business, please refer to the filings we make from time to time with the U.S. Securities and Exchange Commission ("SEC"), including the "Risk Factors," "Management's Discussion and Analysis of Financial Condition and Results of Operations" and "Legal Proceedings" sections of our latest Annual Report on Form 10-K and Quarterly Reports on Form 10-Q, all of which may be viewed or obtained through the Investor Relations section of our website at www.leidos.com.

All information in this presentation is as of May 3, 2022. Leidos expressly disclaims any duty to update the guidance or any other forward-looking statement provided in this release to reflect subsequent events, actual results or changes in Leidos' expectations. Leidos also disclaims any duty to comment upon or correct information that may be contained in reports published by investment analysts or others.



### Non-GAAP Financial Measures

This presentation includes certain non-GAAP financial measures, such as organic growth, non-GAAP operating income, non-GAAP operating margin, non-GAAP effective tax rate, non-GAAP diluted earnings per share (EPS), adjusted earnings before interest, taxes, depreciation and amortization (EBITDA), adjusted EBITDA margin, free cash flow and free cash conversion.

These are not measures of financial performance under generally accepted accounting principles in the U.S. ("GAAP") and, accordingly, these measures should not be considered in isolation or as a substitute for the comparable GAAP measures and should be read in conjunction with the Company's consolidated financial statements prepared in accordance with GAAP.

Management believes that these non-GAAP measures provide another measure of Leidos' results of operations and financial condition, including its ability to comply with financial covenants. These non-GAAP measures are frequently used by financial analysts covering Leidos and its peers. Leidos' computation of its non-GAAP measures may not be comparable to similarly titled measures reported by other companies, thus limiting their use for comparability.

Leidos does not provide a reconciliation of forward-looking adjusted EBITDA margins or non-GAAP diluted EPS to GAAP net income, due to the inherent difficulty in forecasting and quantifying certain amounts that are necessary for such reconciliation. Because certain deductions for non-GAAP exclusions used to calculate projected net income may vary significantly based on actual events, Leidos is not able to forecast on a GAAP basis with reasonable certainty all deductions needed in order to provide a GAAP calculation of projected net income at this time. The amounts of these deductions may be material and, therefore, could result in projected GAAP net income and diluted EPS being materially less than projected adjusted EBITDA margins and non-GAAP diluted EPS.

A reconciliation between all non-GAAP measures used in this presentation to the most directly comparable GAAP measure is contained in the appendix.



# **CEO Key Messages**



#### Strong, balanced financial results

- Record revenues on YoY growth of 5.4% (4.4% organic)
   Non-GAAP diluted EPS and adjusted EBITDA margin ahead of plan
- On path to deliver over \$1B of operating cash flow in 2022



#### **Business Development momentum sets stage for continued growth**

- Net book-to-bill ratio of 1.6x; awards balanced across the segments
- Record backlog of \$36.3 billion, up 12% YoY
   Rich in new business/takeaways and digital transformation/cyber security



#### Deploying capital to create shareholder value

- \$500M accelerated share repurchase
- Near target leverage ratio of 3.0x
- Focused on share repurchase and strategic bolt-ons vs. large M&A

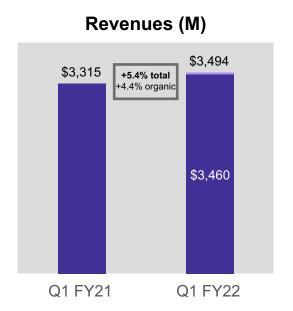


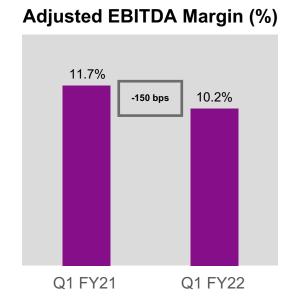
#### Investing in our people and building a market leader

- More than 2,600 hires—demonstrated ability to attract people to Leidos
   New CHRO to lead human capital strategy and shape employee experience
- Crystallizing space strategy within Dynetics



### Q1 FY22 Results: Income Statement



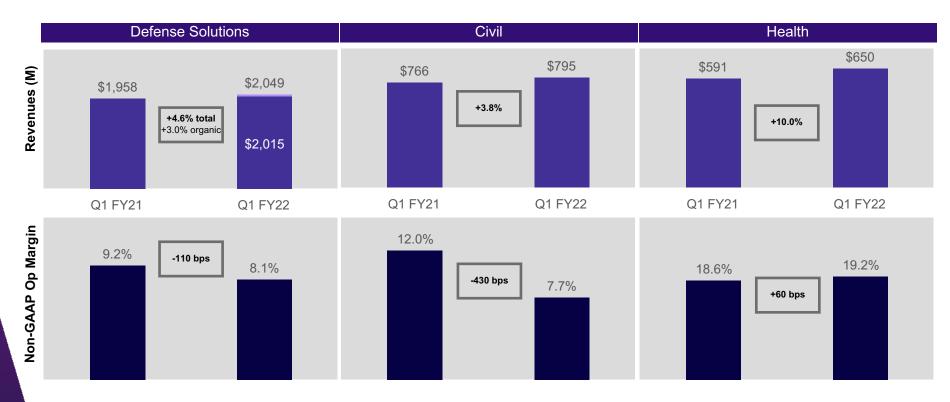




Note: Shaded upper portion on Q1 FY22 revenues represents acquired revenue; organic growth rate calculation also excludes \$2M of divested revenues from Q1 FY21.



# Q1 FY22 Results: Reporting Segments



Note: Shaded upper portion on Defense Solutions Q1 FY22 revenues represents acquired revenue; organic growth rate calculation also excludes \$2M of divested revenues from Q1 FY21.



## Q1 FY22 Results: Cash Flow / Balance Sheet

Cash Flow Generation	On path to deliver over \$1B in operational cash flow  Operating cash flow Free cash flow Consistent with historical pattern, cash generation heavily weighter	\$93M \$65M ed to H2
Capital Deployment	Following balanced long-term approach to capital deployment  Accelerated Share Repurchase  Total return to shareholders  CapEx & debt repayment	\$500M \$577M \$55M
Balance Sheet	Focused on maintaining and leveraging Investment Grade rating  Strong liquidity  Total debt  Leverage ratio (net)  Leverage ratio (gross)	>\$1B \$5.1B 3.3x 3.5x



## 2022 Guidance

Measure	FY22 Guidance
Revenues (billions)	\$13.9 - \$14.3
Adjusted EBITDA Margin	10.3% - 10.5%
Non-GAAP Diluted EPS	\$6.10 - \$6.50
Cash Flows Provided by Operating Activities (billions)	at or above \$1.0

The guidance for cash flows provided by operating activities assumes that the provision from the Tax Cuts and Jobs Act of 2017 that requires companies to capitalize and amortize research and development costs over five years will be deferred, modified or repealed. Leidos currently estimates that if not repealed, the provision would result in a reduction of cash flows provided by operating activities of approximately \$150 million for fiscal year 2022.

Note: A quantitative reconciliation of adjusted EBITDA margin and non-GAAP diluted EPS forward-looking guidance to the most directly comparable measure calculated in accordance with GAAP is not available because these non-GAAP measures are intended to exclude items that are either unforeseeable or abnormal and the timing and amount of which is difficult to predict.



## 2022 Guidance Assumptions

# Customer/Budget Driven Factors

- Continuing Resolution for GFY23 in place from 10/1/22-12/31/22 with no Government shutdown
- Customer payment practices remain consistent with historical experience
- Procurement schedules are not further extended or cancelled beyond our present forecast
- Protested awards delays are not excessive in relation to current experience
- The provision that requires companies to capitalize and amortize R&D costs over five years is deferred, modified or repealed

# COVID-Related Factors

- No major disruptions from new COVID variants
- Supply chain shortages do not worsen, and we are able to meet the majority of customer demands for technology products







## **Organic Growth**

(in millions, except growth rates)	C	1 FY22	Q1 FY21	Percent Change
Defense Solutions				
Revenues, as reported	\$	2,049	\$ 1,958	5 %
Acquisition and divestiture revenues <sup>(1)</sup>		34	2	
Pro-forma revenues (Organic Growth Rate)	\$	2,015	\$ 1,956	3 %
Civil				
Revenues, as reported	\$	795	\$ 766	4 %
Health				
Revenues, as reported	\$	650	\$ 591	10 %
Total Operations				
Revenues, as reported	\$	3,494	\$ 3,315	5 %
Total acquisition and divestiture revenues <sup>(1)</sup>		34	2	
Pro-forma revenues (Organic Growth Rate)	\$	3,460	\$ 3,313	4 %

#### Note:

1. Current period acquisition and divestiture revenues reflect revenues for 12 months from closing of an acquisition; year-ago acquisition and divestiture revenues reflect revenues from assets subsequently divested.



### Non-GAAP Income Metrics Reconciliation

	Three Months Ended April 1, 2022							
(in millions, except per share amounts)	As	reported	integr restr	uisition, ation and ucturing osts <sup>(1)</sup>	ac	tization of equired ngibles <sup>(2)</sup>		n-GAAP esults
Operating income	\$	271	\$	3	\$	58	\$	332
Non-operating expense, net		(49)		_		_		(49)
Income before income taxes		222		3		58		283
Income tax expense <sup>(3)</sup>		(45)		(1)		(14)		(60)
Net income		177		2		44		223
Less: net income attributable to non-controlling interest		2		_		_		2
Net income attributable to Leidos common stockholders	\$	175	\$	2	\$	44	\$	221
Diluted EPS attributable to Leidos common stockholders	\$	1.25	\$	0.01	\$	0.31	\$	1.58
Diluted shares		140		140		140		140
Net income	\$	177	\$	2	\$	44	\$	223
Income tax expense <sup>(3)</sup>		45		1		14		60
Income before income taxes		222		3		58		283
Depreciation expense		26		_		_		26
Amortization of intangibles		59		_		(58)		1
Interest expense, net		48		_		_		48
EBITDA	\$	355	\$	3	\$		\$	358
EBITDA margin <sup>(4)</sup>		10.2 %						10.2 9

		Three	Months En	ded A	pril 2, 2021		
As	As reported		Acquisition, integration and restructuring costs <sup>(1)</sup>		Amortization of acquired intangibles <sup>(2)</sup>		n-GAAP esults
\$	308	\$	5	\$	54	\$	367
	(46)						(46)
	262		5		54		321
	(57)		(1)		(14)		(72)
	205		4		40		249
\$	205	\$	4	\$	40	\$	249
\$	1.42	\$	0.03	\$	0.28	\$	1.73
	144		144		144		144
\$	205	\$	4	\$	40	\$	249
	57		1_		14		72
	262		5		54		321
	22		_		_		22
	55		_		(54)		1
	45						45
\$	384	\$	5	\$		\$	389
	11.6 %						11.7 %

#### Notes:

- 1. Acquisition, integration, lease termination and severance costs related to the Company's acquisitions
- 2. Amortization of the fair value of the acquired intangible assets
- 3. Tax impact of non-GAAP items calculated using estimated statutory tax rate
- 4. EBITDA divided by revenues (slide 5)



## Segment Non-GAAP Income Metrics Reconciliation

			Three N	/lon	ths Ended April	1, 20	)22	
(in millions)	•	rating ne (loss)	Acquisition, integration and restructuring costs	P	Amortization of acquired intangibles	(	Ion-GAAP operating come (loss)	Non-GAAP operating margin <sup>(1)</sup>
Defense Solutions	\$	133	\$	\$	33	\$	166	8.1 %
Civil		43	_		18		61	7.7 %
Health		118	_		7		125	19.2 %
Corporate		(23)	3				(20)	NM <sup>(2)</sup>
Total	\$	271	\$ 3	\$	58	\$	332	9.5 %

	Three Months Ended April 2, 2021							
(in millions)	Operating income (loss)	Acquisition, integration and restructuring costs	Amortization of acquired intangibles	Non-GAAP operating income (loss)	Non-GAAP operating margin <sup>(1)</sup>			
Defense Solutions	\$ 152	\$ —	\$ 28	\$ 180	9.2 %			
Civil	74	_	18	92	12.0 %			
Health	102	_	8	110	18.6 %			
Corporate	(20)	5		(15)	NM <sup>(2)</sup>			
Total	\$ 308	\$ 5	\$ 54	\$ 367	11.1 %			

#### Notes:

- 1. Non-GAAP operating income divided by revenues (slides 5 and 6)
- 2. Not meaningful



## Free Cash Flow

		Three Mo	ee Months Ended		
(in millions, except conversion ratio)	Ар	ril 1, 2022	Ap	ril 2, 2021	
Net cash provided by operating activities	\$	93	\$	239	
Payments for property, equipment and software		(28)		(26)	
Free cash flow	\$	65	\$	213	
Net income attributable to Leidos common stockholders	\$	175	\$	205	
Acquisition, integration and restructuring costs		2		4	
Amortization of acquired intangibles		44		40	
Non-GAAP net income attributable to Leidos common stockholders	\$	221	\$	249	
Operating cash flow conversion ratio <sup>(1)</sup>		53 %		117 %	
Free cash flow conversion ratio <sup>(2)</sup>		29 %		86 %	

#### Notes:

- 1. Net cash provided by operating activities divided by net income attributable to Leidos common stockholders
- 2. Free cash flow divided by non-GAAP net income attributable to Leidos common stockholders

